

Mechanical pressure switch for differential pressure

S4510, S4520, S4530

1 changeover contact



Special features

The measuring principle of the mechanical pressure switch is a spring loaded diaphragm respectively for higher pressure ranges a spring loaded piston. The high mechanical service life, high contact rating and the compact design characterize the tecsis differential pressure switch.

High quality parts and a integrated microswitch obtain a outstanding reliability and accuracy. The switching reliability and long service life are guaranteed by either a silver plated or optional gold plated contact.

Areas of application

Mechanical differential pressure switches are suitable for all areas, where an electrical signal is related to a give n differential pressure value.

They are especially designed for applications of controlling and monitoring differential pressures of filters, level measurement and flow measurement or for universal usage in machine and plant constructions.

Product features

The pressure switches can be obtained for adjustable ranges between 0.3 bar and 50 bar. The switching output can be set over the whole adjustable range.

The electrical connector acc. to DIN 43650 enables the open mounting in machine constructions. This means an excellent ease of service and maintenance.

The switching function is realized by a changever contact. The switching point can be adjusted via a central turning screw on site.

Adjustment ranges

ent	()		6	model S4510	model S4520	model S4530
Ę.	ng ure	oad	ure	changeover contact differential pressure		
Adjustment range	max. worki press	overlo limit	burst pressi			
0,3 2	0 10	10	15	М		
0,5 3	0 10	10	15		М	
2 10	0 50	50	200			К
5 50	0 250	250	350			K

M: diaphragm K: piston type

Model No: S4510, S4520, S4530

Technical data

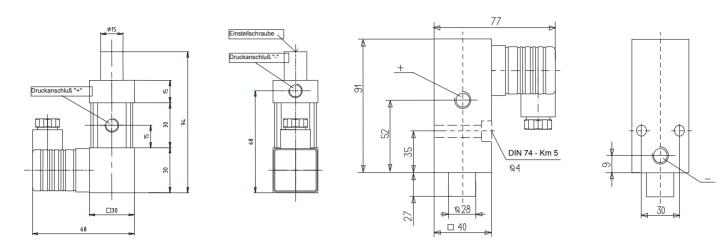
Model No.	S4510	S4520	S4530	Options
Execution	diaphragm piston			
Pressure	differential			
Process connection	2 x G 1/8 f			
Measuring principle	spring load			
Materials measuring element	NBR-diaphragm piston with PUR-seal			
pressure port case	brass brass		zinc plated steel zinc plated steel	other materials
Load cycles	1 Mio			
Switch outputs switch function switching element	changeover microswitch – silver p	plated contacts	changeover microswitch – silver plated contacts	gold plated contacts
adjustment	on site via	factory setting		
Hysteresis	typ. 15 2			
Power rating DC up to 42 V up to 110 V AC up to 42 V up to 42 V up to 125 V up to 250 V	2 A 0,5 A ¹⁾ 5 A 5 A ¹⁾ 5 A ¹⁾			
Repeatability	5 %			
Temperature ranges storage media ambient	-25 +85 -25 +85 -25 +85			
Electrical	connector			
connection				
Protection type	IP 65			
Weight	approx. 0.43 kg	approx. 1.03 kg	approx. 1.125 kg	

¹⁾ for voltages >42 regulation for protective means have to be regarded!

Dimensions

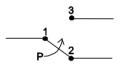
Model S4510

Model S4520 and S4530

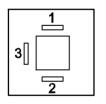


Electrical connection switching function

Changeover contact S4510, S4520, S4530



Connecting terminals



Subject to technical alternations